

## **BOX CONTENT**

switched off

QR-CODE

screws with wall plugs & 1 double-sided sticker

## Capture the QR-Code with your smartphone camera

- **01** The phone offers to open a page directing to the App Store or Google Store
- **02** Install the 4um application
- 03 Start the application



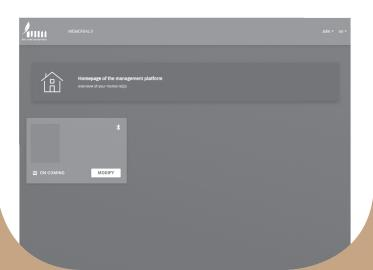
## START UP

- **01** Open the transmitter
- **02** Press 5 seconds on the white button, the transmitter is switched-on
- 03 Close the transmitter
- **04** Install the transmitter on the Memorial on a place that is not permanently humid



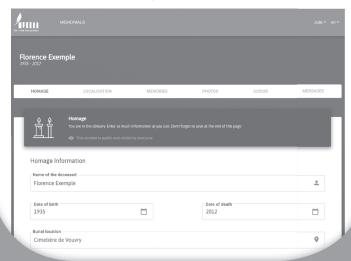
#### FRONT PAGE

# Landing page of the management platform. Overview of your Memorial(s)



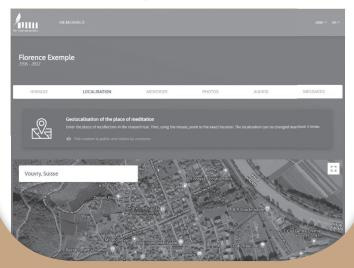
#### HOMAGE

This page corresponds to the obituary and the relative data will be public and accessible, without being linked to a transmitter



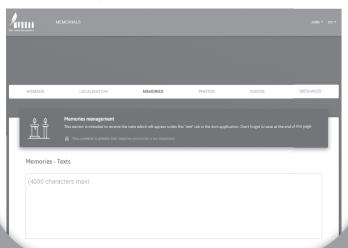
#### LOCALISATION

Indicate the location of the transmitter.
The localisation of the transmitter can
be changed maximum 5 times



#### MEMORIES/PHOTOS/AUDIOS

**These texts, images and audios** will be accessible only when being close to the remembrance place and only on the 4um App for smartphones



## **MESSAGES**

## **Guestbook management**

